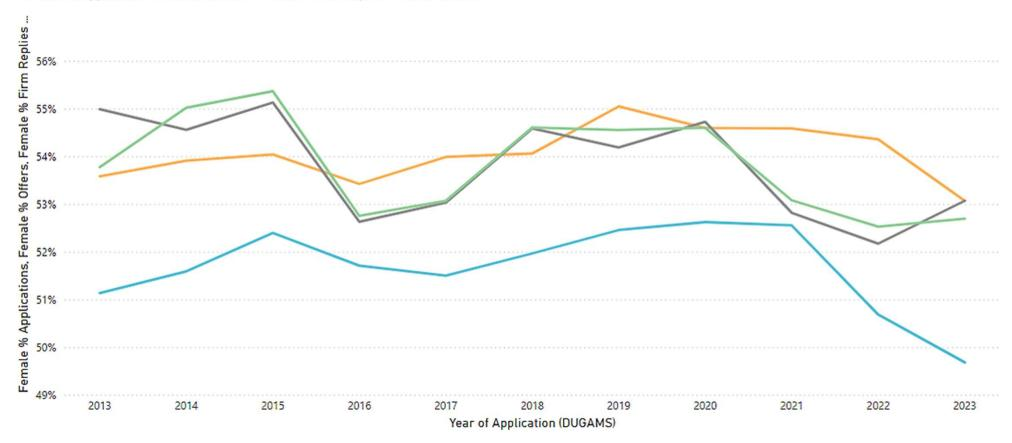
Athena Swan | Undergraduate (UG) | % female at each stage of application



% Female at each stage of application

Female % Applications

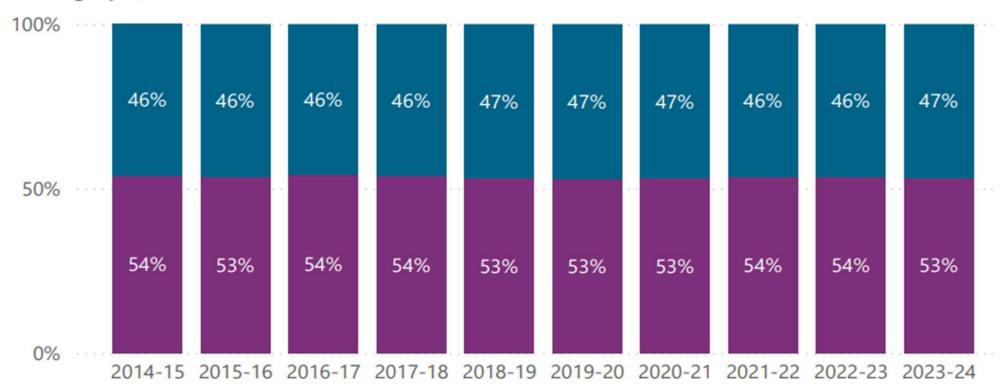


Durham

Undergraduate (UG) | Historical entry Rates by gender

Undergraduate

Demographic-Sex •F **•**M **•**O





Athena Swan | Postgraduate Taught (PGT) | % female at each stage of application



% Female at each stage of application

Female % applications
Female % offers
Female % offer accceptances
Female % final accepts

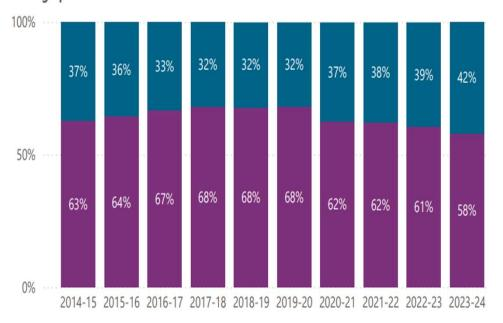




Postgraduate Taught (PGT) and Postgraduate Taught (PGT) Distance Learning | Historical entry Rates by gender



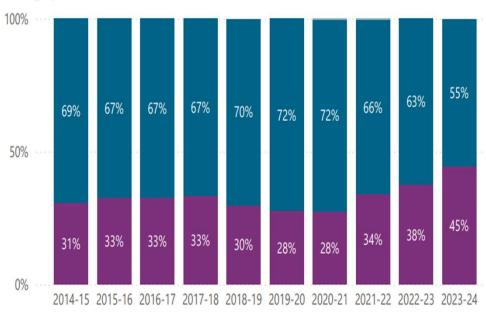
Postgraduate Taught



Demographic-Sex ●F ● M ● O

Postgraduate Taught - Distance Learning

Demographic-Sex ●F ●M ●O



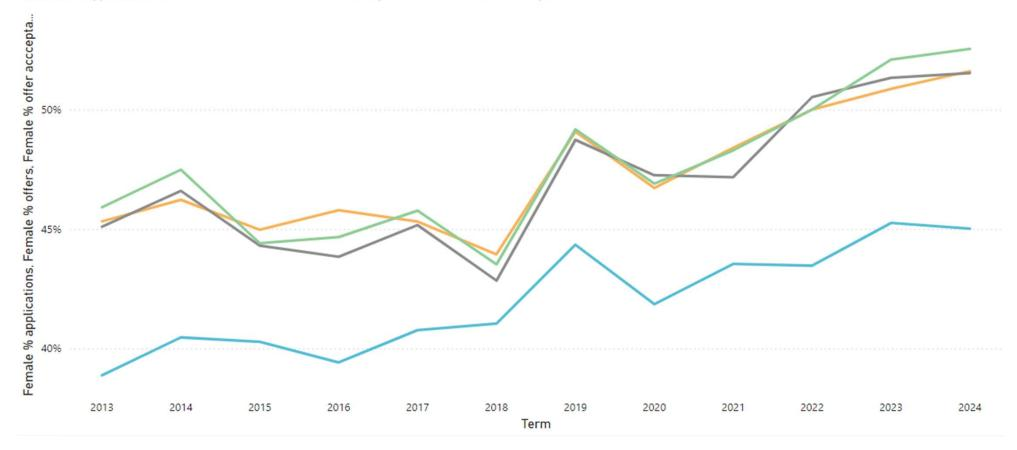


Athena Swan | Postgraduate Research (PGR) | % female at each stage of application



% Female at each stage of application

• Female % applications • Female % offers • Female % offer accceptances • Female % final accepts

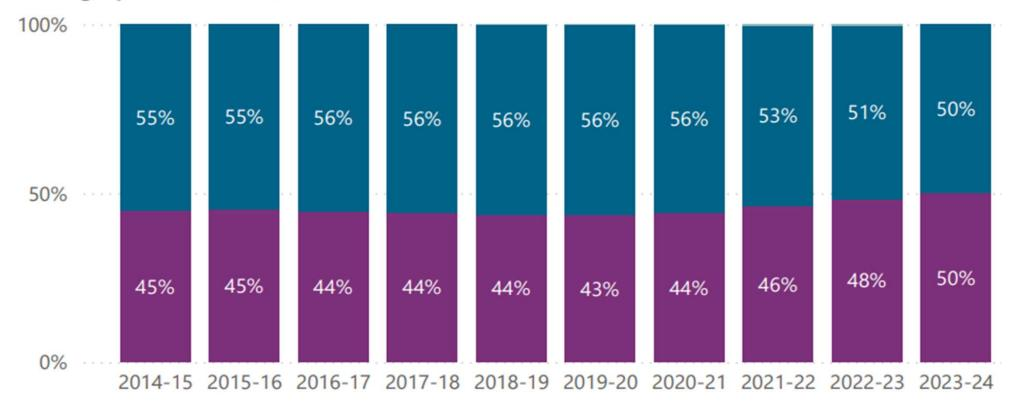


Durham

Postgraduate Research (PGR) | Historical entry Rates by gender

Postgraduate Research

Demographic-Sex •F **•**M **•**O



Durham University